# Solano County Board of Supervisors Report

# State of the Schools: Williams Settlement

November 12, 2024



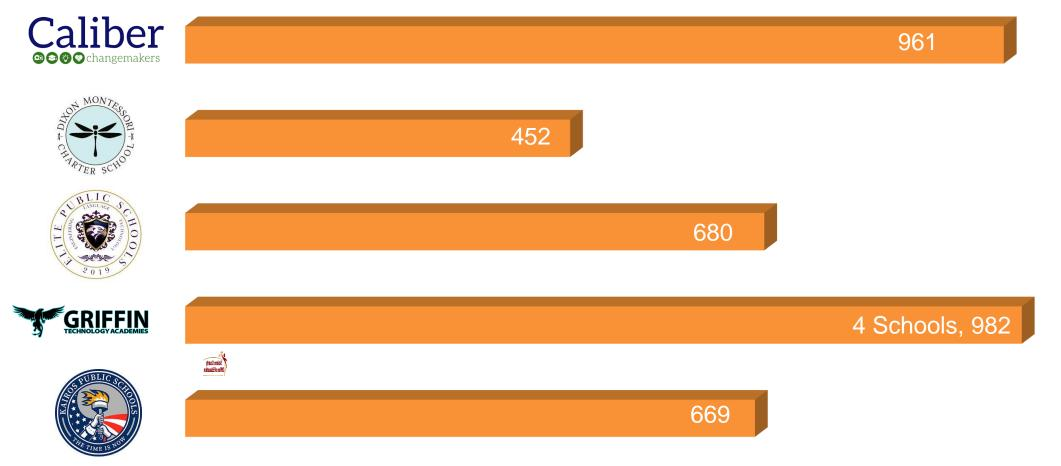
## Our public-school districts countywide 2023-2024 K-12 student enrollment

Benicia USD	Schools, 8 4,372 Schools, 6 3,037	More Demographics (public and charter):Solano Cohort Graduation Rate186.6%Multilingual Students8,505 or 14.2Socioeconomically Disadvantaged34,334 or 57Students with Disabilities8,394 or 14.0	.2%
Fairfield-Suisun USD		Schools, 30 20	,413
TRAVIS UNIFIED SCHOOL DISTRICT The second and the second method and the second and the second Travis USD	Schools, 8 5,340		
Vacaville USD		Schools, 17 12,708	
Vallejo City USD		Schools, 19 9,856	
Solano County Office of Education	Schools, 3 419		lano County e of Education

Accessing Educational Data (CA Dept of Education)

# Our charter schools countywide

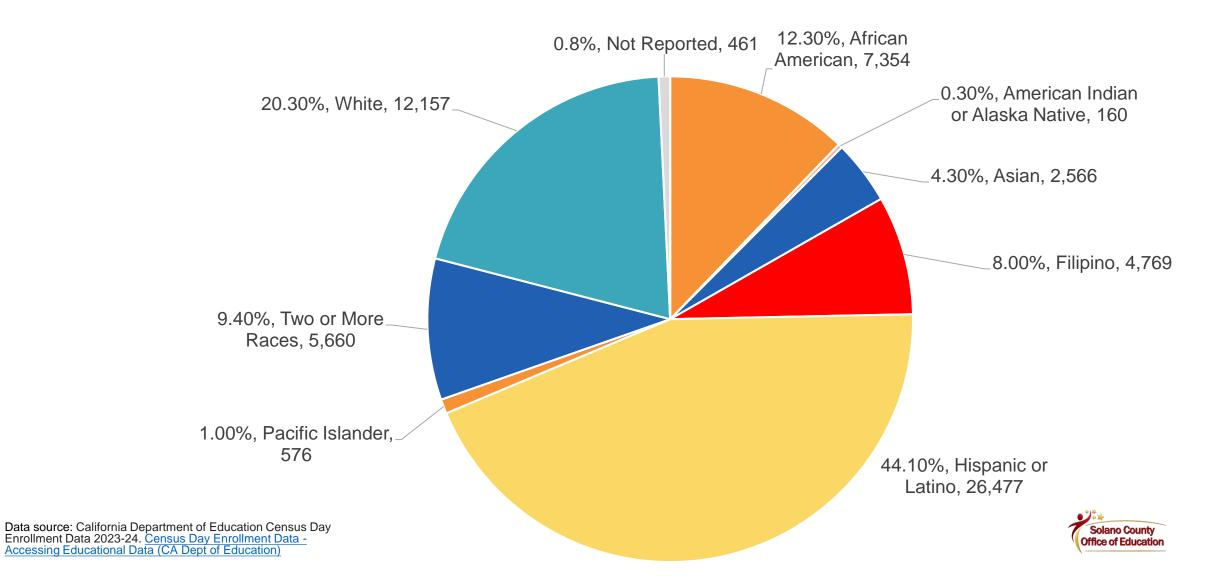
#### 2023-2024 K-12 student enrollment



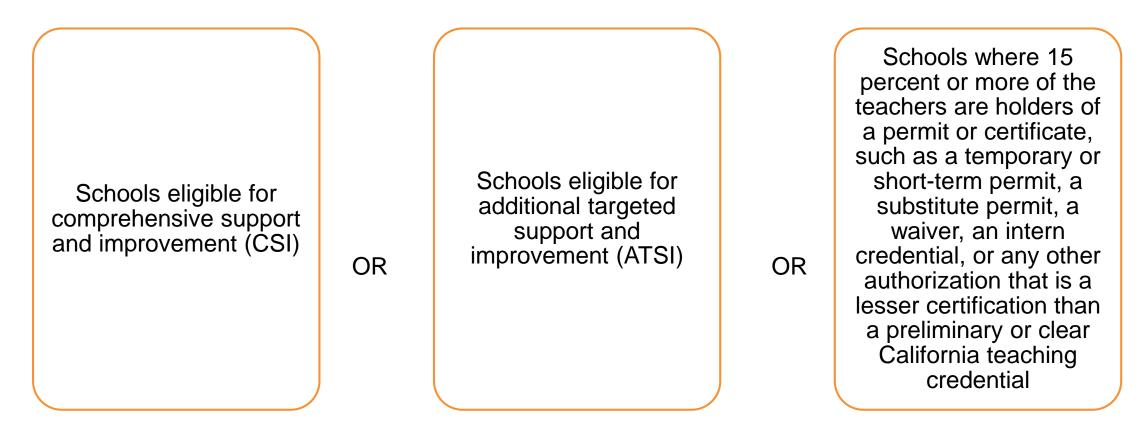
Data source: California Department of Education Census Day Enrollment Data 2023-24. <u>Census Day Enrollment Data -</u> <u>Accessing Educational Data (CA Dept of Education)</u>



# Countywide student demographics 2023-2024 K-12 student enrollment



### Williams relevant legislation: School visitation selection



"Commencing with the 2021–22 fiscal year,...The list established in the 2021–22 fiscal year shall also be used as the list established in the 2022–23 and 2023–24 fiscal years. The list of schools established pursuant to this section shall be reestablished in the 2024–25 fiscal year and again every three fiscal years thereafter. Each list shall be established in accordance with clause (ii), and shall be used for inspections beginning the following fiscal year."



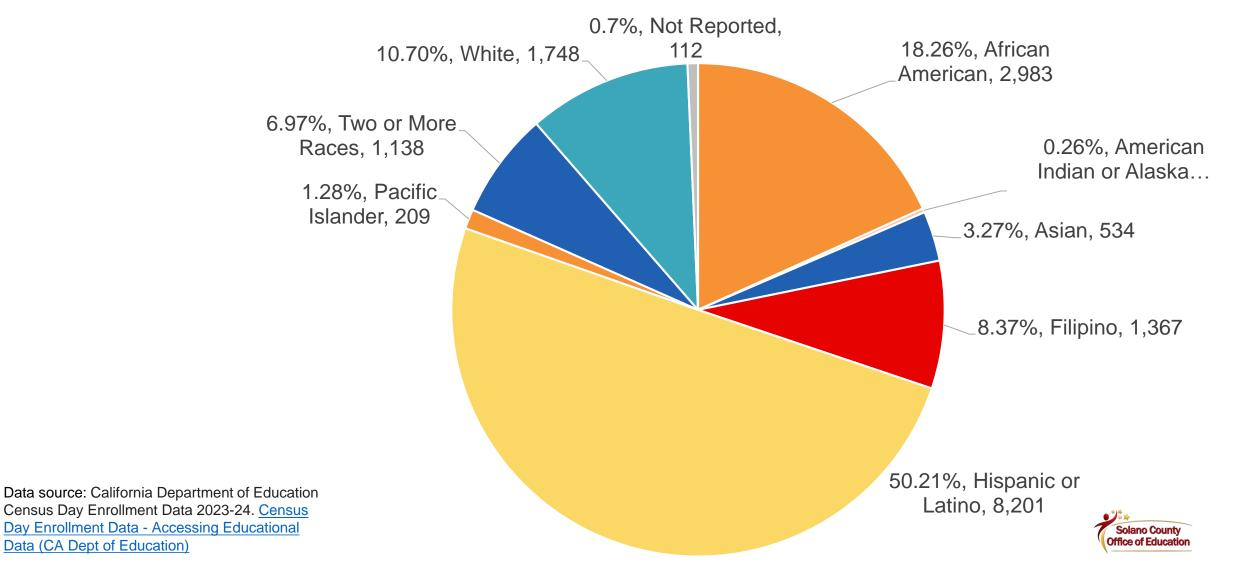
## Number of schools visited based on criteria

Grades Served by visited school	Caliber Public Schools	DUSD	ELITE Public Schools	FSUSD	Griffin Technology Academies	TUSD	VUSD	VCUSD
TK-2								1 School
TK/K-5		1 School		3 Schools				2 Schools
TK/K-6							1 School	3 Schools
TK/K-8	1 School			2 Schools				4 Schools
6-8		1 School		2 Schools	2 Schools			1 School
7-8							1 School	
TK/K-12			1 School	1 School				
9-12				1 School		1 School		1 School
Total Schools by LEA	1	2	1	9	2	1	2	12



# Demographics for schools selected for visitation

#### 2023-2024 K-12 student enrollment



# 2024-2025 Visitation Results Summary

LEA <sup>1</sup>	Percent of Schools with Sufficient Instructional Materials	County Office of Education Facility Inspection	Percent of Schools with Accurate School Accountability Report Card	Percent of Appropriately Credentialed Teachers <sup>2</sup>	Number of Unanswered Complaints in Relation to the Uniform Complaint Procedure
Caliber Public Schools	100%	Exemplary = 1 Good = 0 Fair = 0 Poor = 0	100% TBD		n/a
Dixon USD <sup>3</sup>	100%	Exemplary = 0 Good = 1 Fair = 0 Poor = 0	100%	TBD	0
ELITE Public Schools	100%	Exemplary = 0 Good = 1 Fair = 0 Poor = 0	100% TBD		n/a
Fairfield- Suisun USD	100%	Exemplary = 8 Good = 1 Fair = 0 Poor = 0	100%	TBD	0

<sup>1</sup>Reference: <u>https://www.cde.ca.gov/eo/ce/wc/willamsmonitoring.asp</u>

<sup>2</sup>Data expected available after November 30, 2024. Reference: <u>https://www.ctc.ca.gov</u>

<sup>3</sup>Facility visit not applicable due to campus closure/construction. Reference: <u>https://leginfo.legislature.ca.gov/</u>.



## 2024-2025 Visitation Results Summary continued

LEA <sup>1</sup>	Percent of Schools with Sufficient Instructional Materials	County Office of Education Facility Inspection	Percent of Schools with Accurate School Accountability Report Card	Percent of Appropriately Credentialed Teachers <sup>2</sup>	Number of Unanswered Complaints in Relation to the Uniform Complaint Procedure
Griffin Technology Academies	100%	Exemplary = 2 Good = 0 Fair = 0 Poor = 0	100% TBD		n/a
Travis USD	100%	Exemplary = 0 Good = 1 Fair = 0 Poor = 0	100%	TBD	0
Vacaville USD	100%	Exemplary = 0 Good = 2 Fair = 0 Poor = 0	100%	TBD	0
Vallejo City USD	100%	Exemplary = 9 Good = 3 Fair = 0 Poor = 0	100%	TBD	0

<sup>1</sup>Reference: <u>https://www.cde.ca.gov/eo/ce/wc/willamsmonitoring.asp</u> <sup>2</sup>Data expected available after November 30, 2024. Reference: <u>https://www.ctc.ca.gov</u>



Thank You

